


HealthID

ADVANCED CONVENIENCE. ENHANCED CARE.



REGISTERING A PATIENT ON DIABETES CARE PROGRAMME

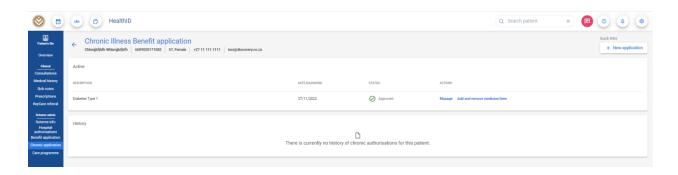
DISCOVERY HEALTH 2023





How to register a patient on diabetes care programme

• Ensure the patient has an approved Diabetes Chronic Illness Benefit (CIB) application

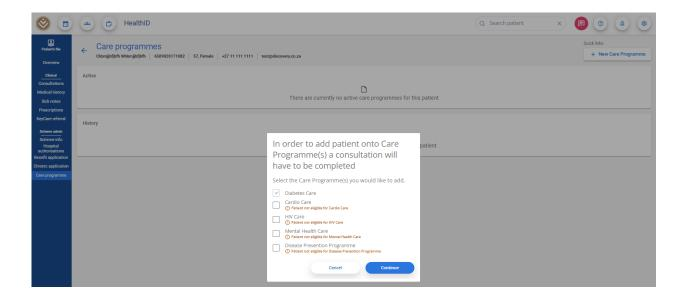


• Navigate to the Care Programmes menu item

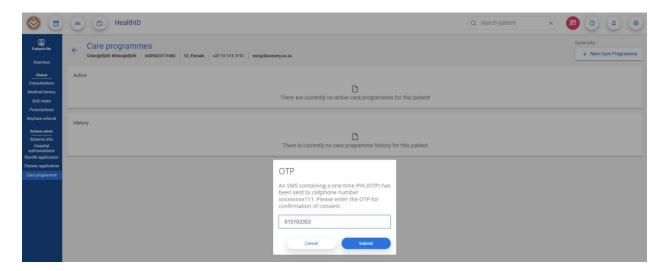




• Click "New Application" to start the registration process. Diabetes Care will be preselected if the patient is eligible for the programme.

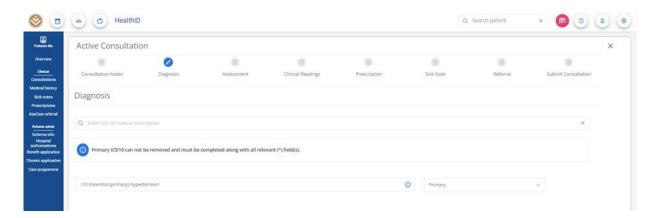


• Click "Continue" to to request an OTP from the patient to start the enrolment consultation

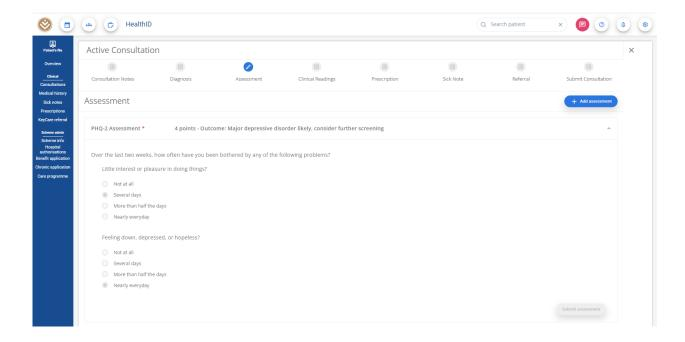




• The diagnosis for the consultation will be prepopulated as the same diagnosis used for the same diagnosis used for the Diabetes CIB

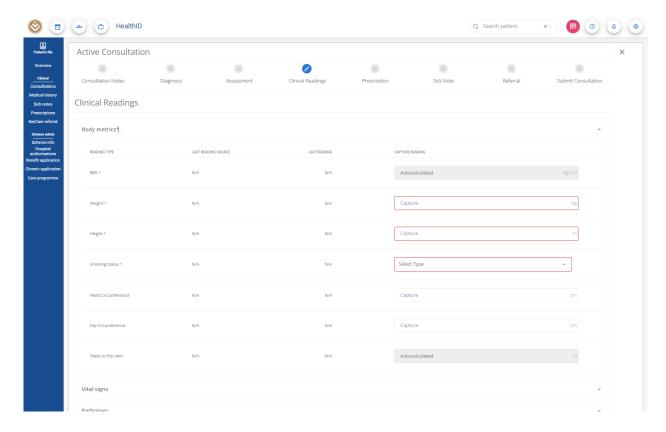


• A mandatory PHQ2 assessment needs to be completed for the Cardio Care registration consultation.



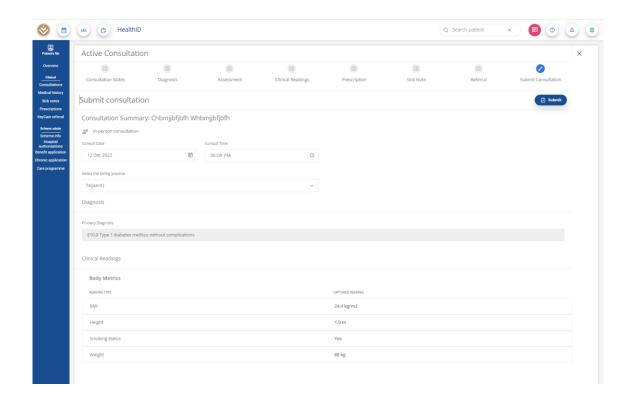


• Weight, height, waist circumference, and smoking status need to be captured under the Clinical Readings section to proceed with the registration. All mandatory readings are marked with a red asterisk.



• The rest of the consultation is optional for the enrollment. Note, the medication captured in this consultation will not be added to the CIB medication list.





• Once the consultation is submitted, the patient will be registered on the Diabetes Care programme.

