


HealthID

ADVANCED CONVENIENCE. ENHANCED CARE.



HOW TO SCHEDULE AVAILABILITY FOR ONLINE CONSULTATIONS

DISCOVERY HEALTH

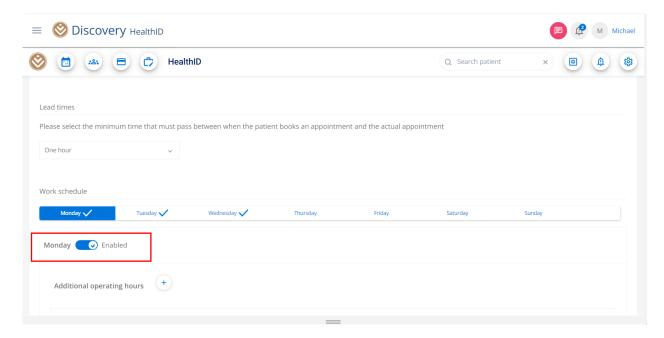




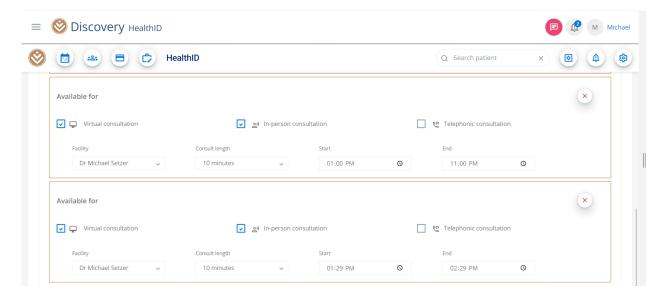
How to schedule availability for online consultations

To schedule your availability, go through settings to the **Work schedule** page.

- 1. Choose the days on which you would like to work in a week.
- 2. Then select those days (as shown on the mock-up of the screen below).

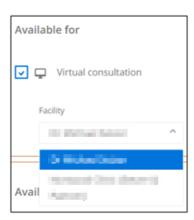


3. When you have chosen the days, the below screen will show.

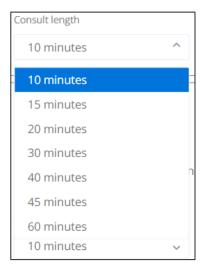




4. Select **Virtual consultation** and then select the facility from the drop-down list.



5. Select the Consult length that you want to offer from the drop-down list.



6. Select the start and end time.

